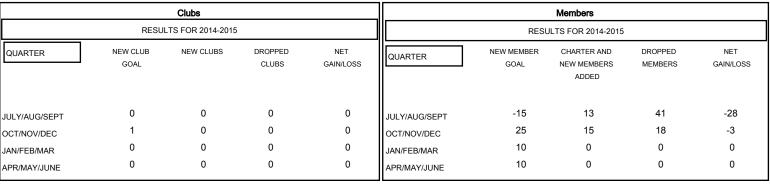


## MONTHLY MEMBERSHIP PROGRESS REPORT

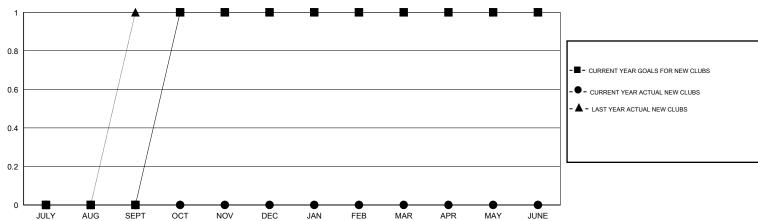
District A 15

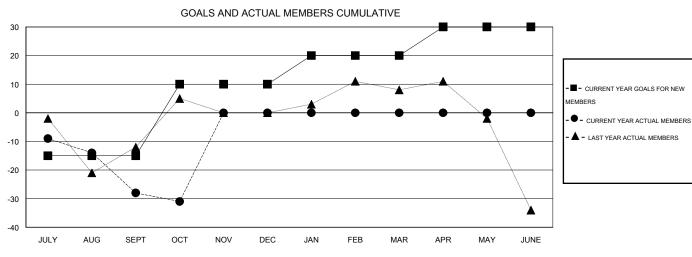
Results as of: 10/31/2014

## GMT: TERRY GRAHAM LOCATION ONTARIO GMT CA 2



## GOALS AND ACTUAL NEW CLUBS CUMULATIVE





| DROPPED CLUBS: 0 |    | 13 CLUBS OF 56 ADDED 1 OR MORE<br>NEW MEMBERS | GENDER DISTRIBUTION  MALE 1,169 (75.57%) |              |     |
|------------------|----|---|--|--------------|-----|
| DROPPED MEMBERS  |    |   | FEMALE                                   | 378 (24.43%) |     |
| DECEASED         | 5  | ASSESSMENT DATA                               |  |              | 400 |
| CLUB CANCELLED   | 0  |   |  |              | 168 |
| OTHER            | 54 |   | HEAD OF HOUSEHOLD 8                      |              | 83  |
| TOTAL            | 59 |   | NON-HEAD OF HOUSEHOLD                    |              | 85  |